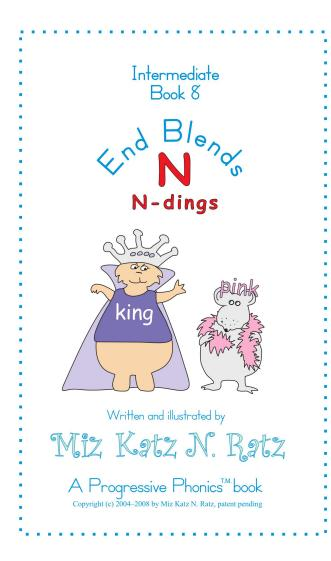
Directions: Tutors read and allow student to pop in to read the blue or red words. Words your student may be able to read independently are printed in **BLUE** ink. Words with a sound being introduced are in **RED**.





Quick Start Guide

Read the book WITH your child. You read the "regular" text, and he/she reads the big, red words, sort of like reading the different parts in a play.

Help your child sound out the words as needed.



• • •

Read the book several times. This helps develop the eye muscles and left-to-right reading patterns that are necessary for reading.

Don't rush it. Body builders don't train in a day – neither does a child.





If your child is having difficulty, he/she might need more practice with simple short vowel words. Read or re-read the Progressive Phonics Beginner Books a few times, and then try this book again.

And most important of all, HAVE FUN!



14


nq

Some words have an "N" and a "G" at the end of the word:




Can you hear the "n" and "g" talking together at the end of these words?

(If you need more example words, try: long, strong, wrong, lung, swing and sting.)



I know a cat who likes to sing. His voice is loud and strong. He sits outside to sing his song, and, boy, his song is long, long, long.



at the end of a line to make an ice cream mine, oh, mine? The sun is hot, and the line is long – and how long before all the ice cream is gone? ng _____



I lost my ring when I was swimming in the sea. A little fish said he would bring it back to me. But did the little fish bring me my ring? Or did he bring a big, long piece of string? 17

IS NG



Did a bee sting a king who was sitting on a swing? "No," said the king as he swung on the swing. "I wear so many clothes that I did not feel a thing." nk

19

Some words have an "N" and a "K" at the end of the word:





Can you hear the "n" and "k" talking together at the end of these words?

(If you need more example words, try: bank, thank, blink, think, wink, honk, junk and trunk.)